Student Satisfaction Survey

Academic Year 2023-24

* Indicates required question	
1.	Email *
2.	B) Age: *
3.	D) Gender: *
٥.	
	Mark only one oval.
	Male
	Female
	Transgender
 Instructions to fill the questionnaire: All questions should be compulsorily attempted. Each question has five responses, choose the most appropriate one. The response to the qualitative question no. 21 is student's opportunity to give suggestions or improvements; she/he can also mention weaknesses of the institute here. (Kindly restrict your response to teaching learning process only) 	
4.	1. How much of the syllabus was covered in the class? *
	Mark only one oval.
	85 to 100%
	70 to 84%
	50 to 69%
	30 to 54%
	Below 30%

5.	2. How well did the teachers prepare for the classes? *
	Mark only one oval.
	Thoroughly
	Satisfactorily
	Poorly
	Indifferently
	Won't teach at all
6.	3. How well were the teachers able to communicate? *
	Mark only one oval.
	Always effective
	Sometimes effective
	Just satisfactorily
	Generally ineffective
	Very poor communication
7.	4. The teacher's approach to teaching can best be described as *
	Mark only one oval.
	Excellent
	Very good
	Good
	Fair
	Poor
8.	5. Fairness of the internal evaluation process by the teachers. *
	Mark only one oval.
	Always fair
	Usually fair
	Sometimes unfair
	Usually unfair
	Unfair

9.	6. Was your performance in assignments discussed with you? *
	Mark only one oval.
	Every time
	Usually
	Occasionally/Sometimes
	Rarely
	Never
10.	7. The institute takes active interest in promoting internship, student exchange, field visit opportunities for students.
	Mark only one oval.
	Regularly
	Often
	Sometimes
	Rarely
	Never
11.	8. The teaching and mentoring process in your institution facilitates you in cognitive, social and emotional growth
	Mark only one oval.
	Significantly
	Very well
	Moderately
	Marginally
	Not at all
12.	9. The institution provides multiple opportunities to learn and grow *
	Mark only one oval.
	Strongly agree
	Agree
	Neutral
	Disagree
	Strongly disagree

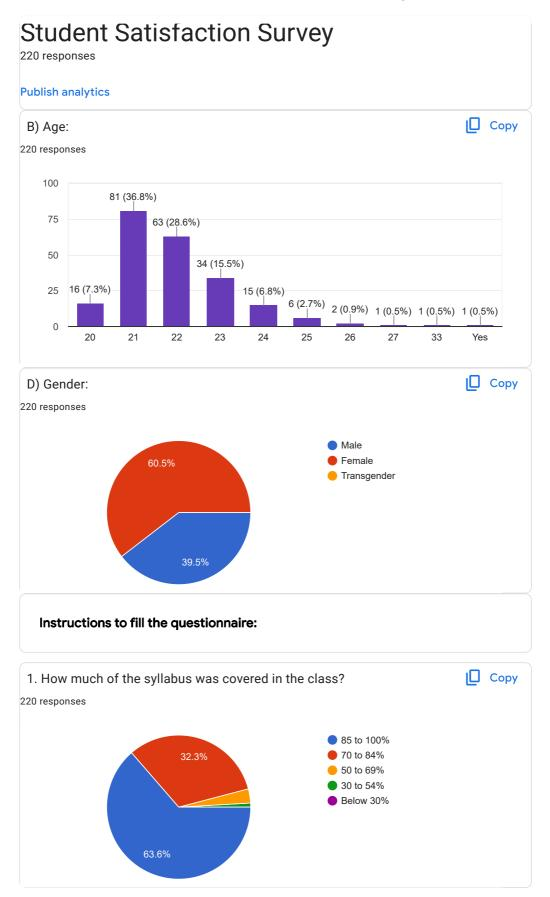
13.	10. Teachers inform you about your expected competencies, course outcomes and programme outcomes.
	Mark only one oval.
	Every time Usually Occasionally/Sometimes Rarely Never
14.	11. Your mentor does a necessary follow-up with an assigned task to you. *
	Mark only one oval.
	Every time
	Usually Occasionally/Sometimes
	Rarely
	I don't have a mentor
15.	12. The teachers illustrate the concepts through examples and applications *
	Mark only one oval.
	Every time
	Usually Occasionally (Corrections)
	Occasionally/Sometimes Rarely
	Never
16.	13. The teachers identify your strengths and encourage you with providing right level of challenges. *
	Mark only one oval.
	Fully
	Reasonably
	Partially
	Slightly
	Unable to

17.	14. Teachers are able to identify your weaknesses and help you to overcome them. *	
	Mark only one oval.	
	Every time	
	Usually	
	Occasionally/Sometimes	
	Rarely	
	Never	
10		.
18.	15. The institution makes effort to engage students in the monitoring, review and continuous quality improvement of the teaching learning process.	*
	Mark only one oval.	
	Strongly agree	
	Agree	
	Neutral	
	Disagree	
	Strongly disagree	
19.	16. The institute/ teachers use student centric methods, such as experiential learning, participative learning and problem solving methodologies for enhancing learning experiences	*
	Mark only one oval.	
	To a great extent	
	Moderate	
	Some what	
	Very little	
	Not at all	
20.	17. Teachers encourage you to participate in extracurricular activities. *	
	Mark only one oval.	
	Strongly agree	
	Agree	
	Neutral	
	Disagree	
	Strongly disagree	

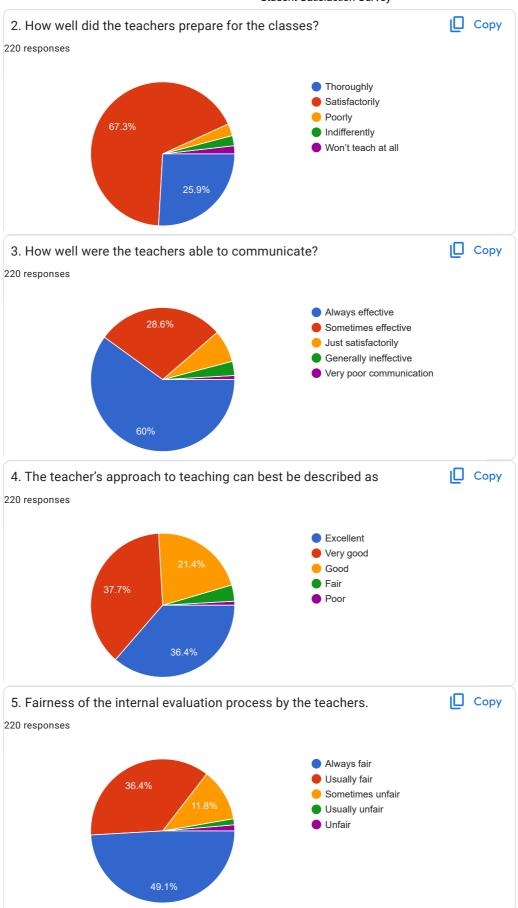
21.	18. Efforts are made by the institute/ teachers to inculcate soft skills, life skills and employability skills * to make you ready for the world of work.
	Mark only one oval.
	To a great extent
	Moderate
	Some what
	Very little
	Not at all
22.	19. What percentage of teachers use ICT tools such as LCD projector, Multimedia, etc. while
	teaching.
	Mark only one oval.
	Above 90%
	70 - 89%
	50 - 69%
	30 - 49%
	Below 29%
23.	20. The overall quality of teaching-learning process in your institute is very good. *
	Mark only one oval.
	Strongly agree
	Agree
	Neutral
	Disagree
	Strongly disagree
24.	21. Give three observation / suggestions to improve the overall teaching – learning experience in *
	your institution.

This content is neither created nor endorsed by Google.

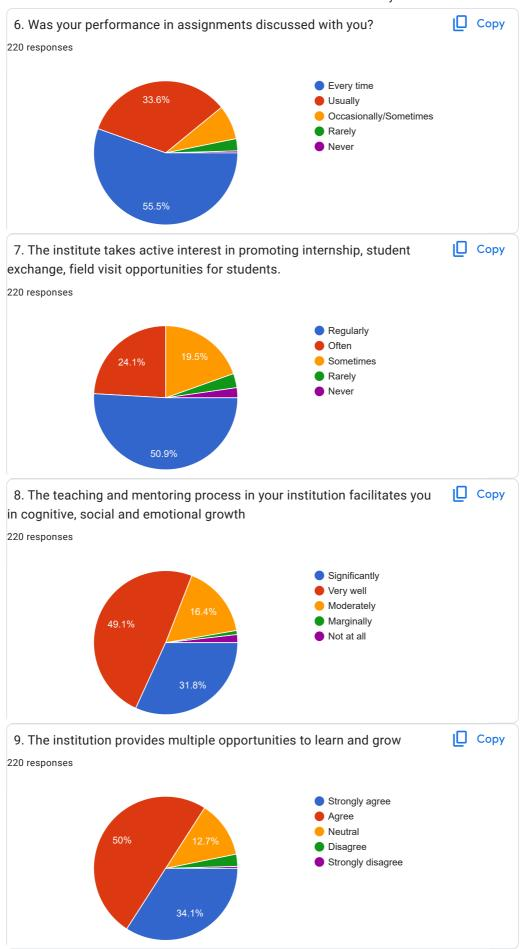
Google Forms



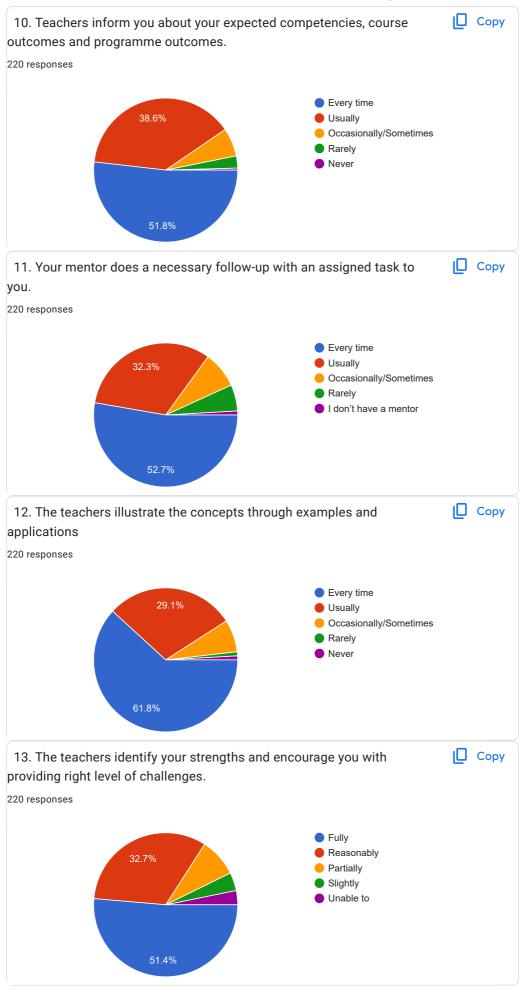




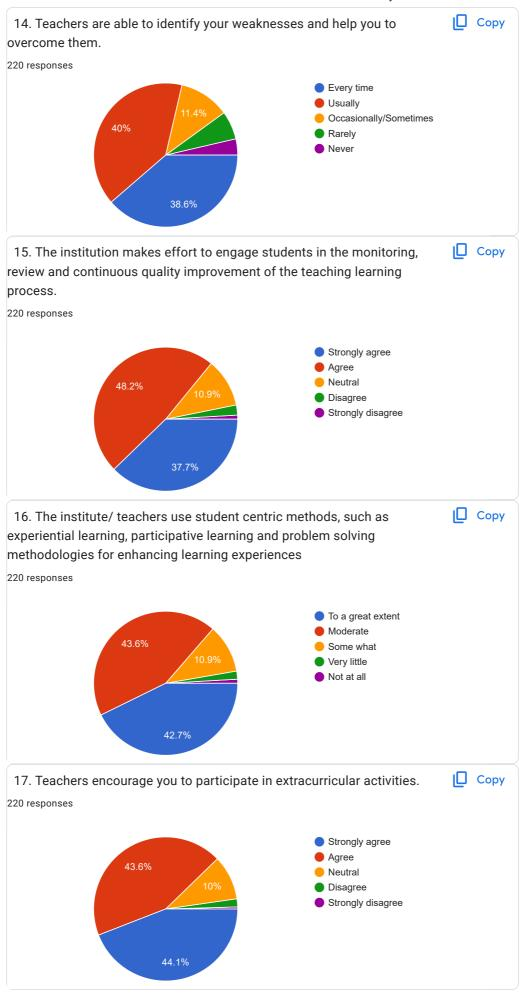




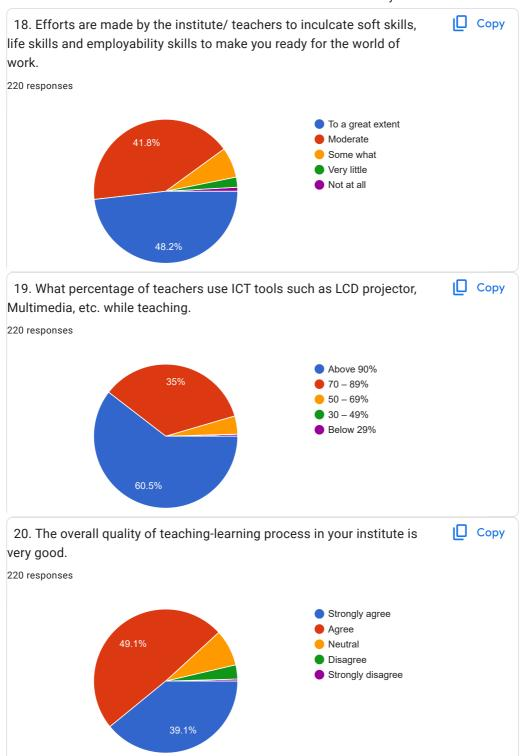














21. Give three observation / suggestions to improve the overall teaching – learning experience in your institution.		
220 responses		
No		
NA		
Nothing		
No suggestion		
No suggestions		
Good		
Good		
Nothing		
Great		
-		
-		
None		
mic needed		
Access to ground		
Any concepts this topic is clear		
Plz take all activities on that time like CIE ,PPT Presentation and other cultural activities		
Excellent teaching By Staff, Easily Understood Their Concepts , Everything Time Free For Students Qurais		
All faculty are bestalways communicate with students		
The teaching learning process is good, and teachers are supportive and well prepared.		
CIE marks issues/		
Good teaching		
Interaction session, feedback mechanism, regularly technology integration		
To doing a ground activity like sports		
Best teaching, very examples explain		

